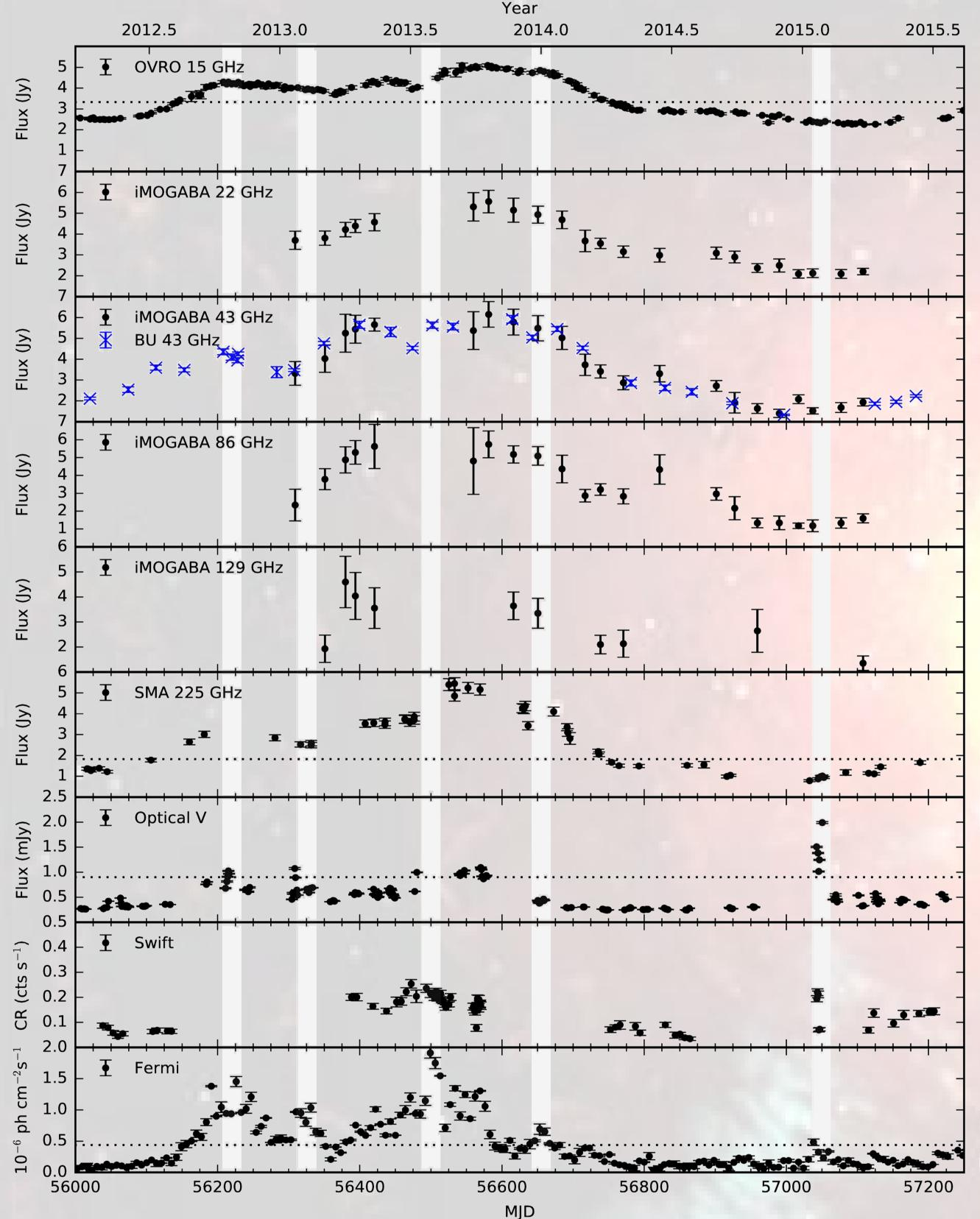
ORIGIN AND EVOLUTION OF MULTI-BAND VARIABILITY IN THE RADIO SOURCE 4C 38.41

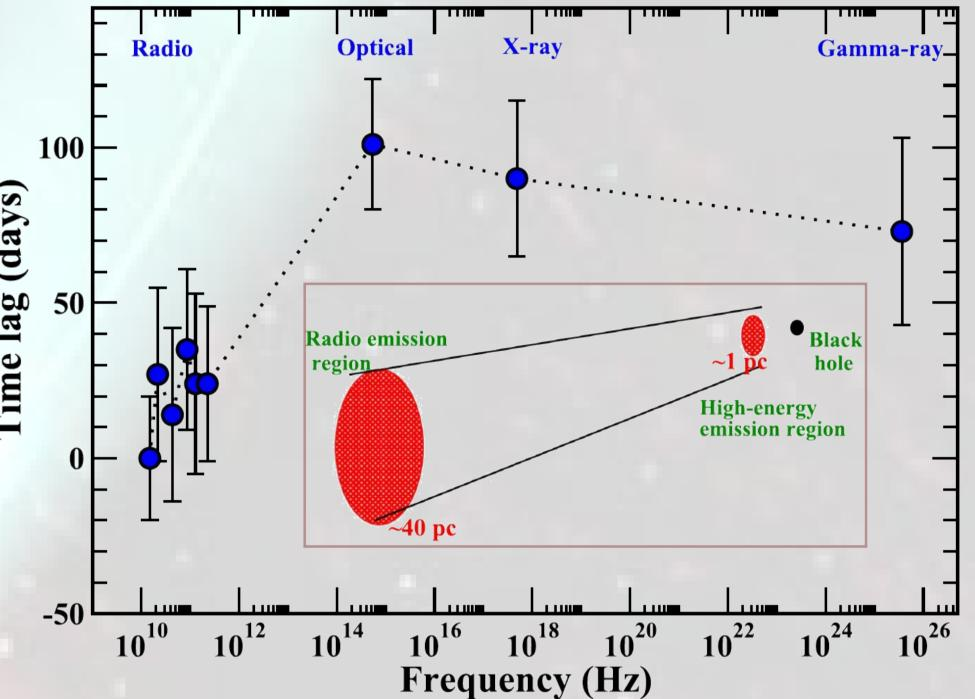
Juan-Carlos Algaba^{1,2}, Sang-Sung Lee^{2,3}, Bindu Rani⁴, Dae-Won Kim¹, Motoki Kino^{5,6}, Jeffrey Hodgson², Guang-Yao Zhao², Do-Young Byun², Mark Gurwell⁷, Sin-Cheol Kang^{2,3}, Jae-Young Kim^{1,8}, Jeong-Sook Kim⁵, Soon-Wook Kim^{2,3}, Jong-Ho Park¹, Sascha Trippe¹, Kiyoaki Wajima²

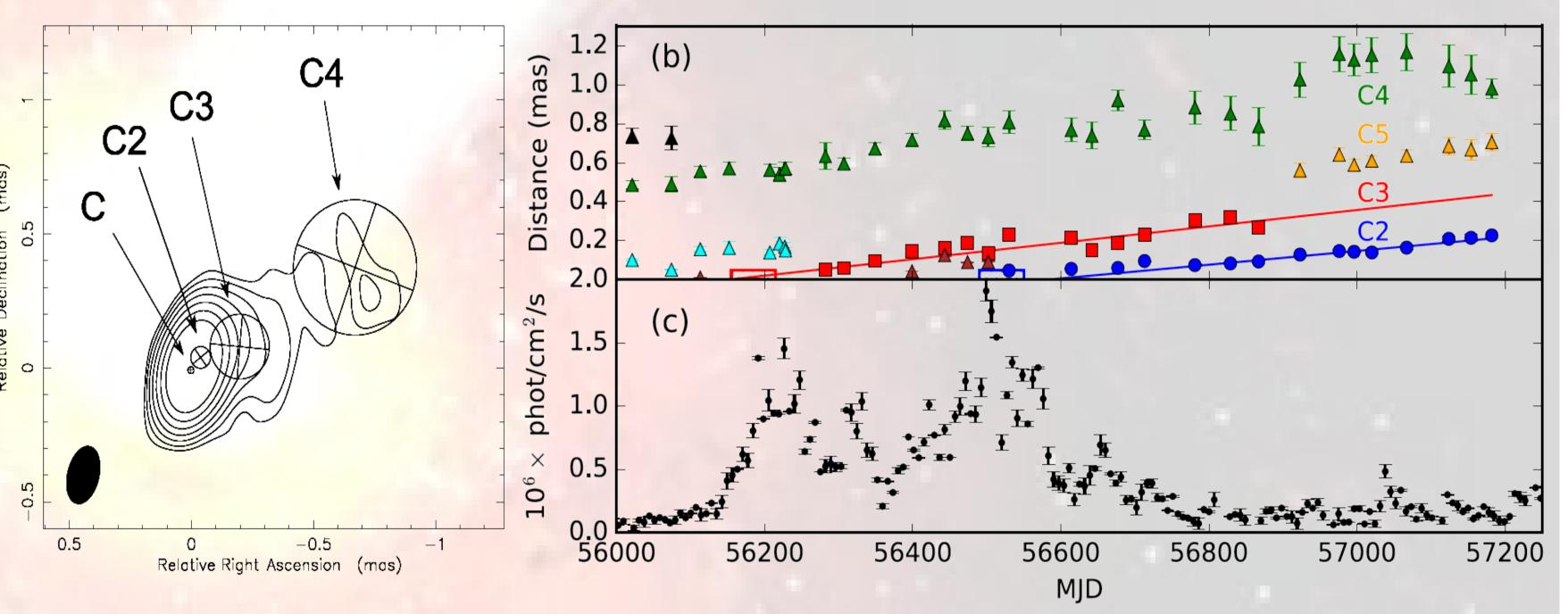
¹Department of Physics and Astronomy, Seoul National University ²Korea Astronomy and Space Science Institute ³Korea University of Science and Technology ⁴NASA Goddard Space Flight Center ⁵National Astronomical Observatory of Japan ⁶Kogakuin University ⁷Harvard-Smithsonian Center for Astrophysics ⁸Max-Planck-Institut fur Radioastronomie (MPIfR)

The flat spectrum radio quasar 4C 38.41 showed a significant increase of its radio flux density during the period 2012 March - 2015 August which correlates with gamma-ray flaring activity. Multi-frequency simultaneous VLBI observations were conducted as part of the interferometric monitoring of gamma-ray bright active galactic nuclei (iMOGABA) program and supplemented with additional monitoring observations at various bands across the electromagnetic spectrum. The epochs of the maxima for the two largest gamma-ray flares coincide with the ejection of two respective new VLBI components and the evolution of the physical properties seem to be in agreement with the shock-in-jet model. Derived synchrotron self absorption magnetic fields, of the order of 0.1 mG, do not seem to dramatically change during the flares, and are much smaller, by a factor 10,000, than the estimated equipartition magnetic fields, indicating that the source of the flare may be associated with a particle dominated emitting region.

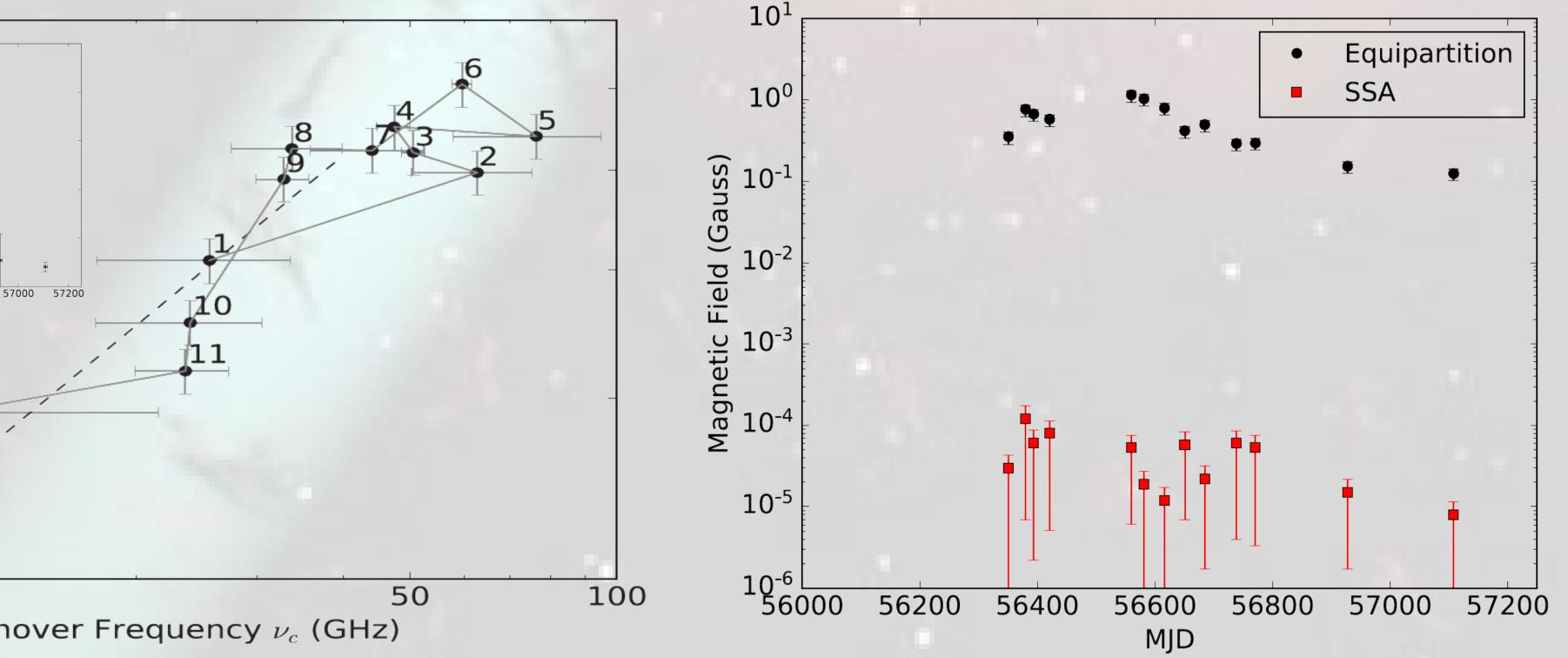
Cross-correlation analysis shows the flux in the different bands to be significantly Light curve of 4C 38.41. Horizontal dotted lines show flux threshold correlated, with the possible exception of optical bands, where the correlation, while still (median+3rms in flux density). High flux densities, more than twice as large as usual, are observed in radio bands between MJD 56200 and present, is not statistically significant (<95%). Analysis of the DCF suggests time MJD 56700. The associated optical, X-ray, and γ -ray fluxes seem to **Optical** lags smaller than the uncertainty in Radio X-ray Gamma-ra follow a similar trend, although for optical and X-rays, the poor the peak of the DCF among radio sampling complicates the comparison. Moreover, a clear flux peak 100 frequencies, as well as among seen in these bands at MJD 57050 is not visible in any radio band. high energies (optical, X-rays, and **ys**) Year 2014.0 2012.5 2013.0 2014.5 2015.0 2015.5 2013.5 γ -rays), whereas a time lag of OVRO 15 GHz about 70-90 days is found between 0,0 (J) Blac radio and high-energy bands, Radio emissio region suggesting that the emissions at **High-energy** emission region high energies and in radio bands iMOGABA 22 GHz II III (J) are produced in two different jet उ उटे हे regions, with the y-rays located at 1±13 pc and radio emission at -50 iMOGABA 43 GHz ××T1 ¥.T. 40±13 pc from the jet apex. T**X**IX





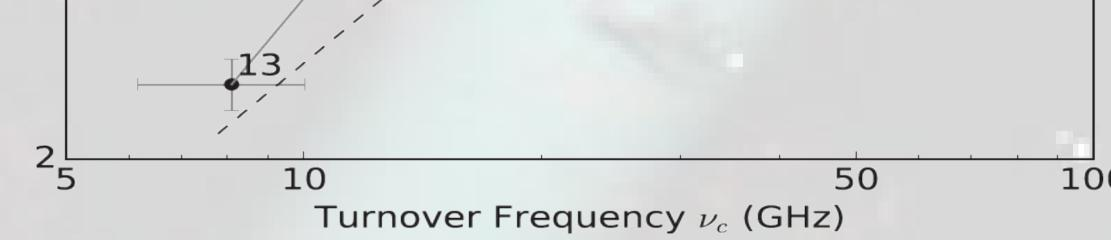


Resolved components by the BU 43 GHz VLBI data are found to be moving away from the core. Two of them, C2 and C3, with speeds of 10.2±0.8 and 11.7±1.6c, have extrapolated ejection epochs MJD=56520±30 and MJD=56185±30, respectively, which fall well within the epochs for which the largest y-rays were observed. This seems to indicate that the γ -ray flaring is tightly associated with the ejection of these components. There are no radio structural changes associated with the dimmer y-ray flares. The reported flaring activity in the source can simply be explained by radiative processes having a constant Doppler factor.



Conclusions:

4C 38.41 showed an increase of its radio flux density correlated with γ -ray flares with radio enhancement following that of high energies by about 70-90 days. This phenomena can be associated with the ejecta of new components from a particle dominated region, becoming visible as radiation reaches optically thin



6

(J)

 $S_{
u_c}$

Flux

urnover

The turnover frequency shifts from few GHz to few tens of GHz after the more luminous, long-lived γ-ray flares occur. The evolution of the flare in the turnover frequency—turnover flux density plane shows an initial complicated pattern for the Compton and synchrotron losses stages due to the overlap of the effects from two interleaved flares, while the adiabatic loss stage is very clear, with a slope ϵ_{adiab} =0.6±0.1, in agreement with the shock-in-jet model in Marscher & Gear (1985).

The estimated magnetic field strength via synchrotron self-absorption considerations does not significantly vary over time and is of the order of 0.1mG, smaller by a factor 10⁴ than the magnetic field strength estimated using equipartition arguments. These two findings suggest that the emitting region of the flares is particle dominated.

regions.

Follow-up of the components location, speed, flux density and turnover frequency show that emission is in agreement with the shock-in-jet model adiabatically expanding with a constant Doppler factor.

References:

Algaba et al. 2018a ApJ, 52, 30 Algaba et al. 2018b ApJ, 859, 128 Marscher & Gear 1985, ApJ, 298, 114